

SCHOOL BOARD'S FUNDING REQUEST, FY 21



2020-21 SCHOOL YEAR

February 25, 2020

DIVISION HIGHLIGHTS

This year, ACPS is serving its **14,435** students with a staff of **1,344** teachers and **1,303** classified employees. 29.4% of our students qualify for free or reduced meals; 12.8% are served by Special Education; and 10% are identified as English Learners.

In 2019, **94.4%** of our seniors graduated on time and **64%** of our graduates earned an Advanced Studies Diploma.

Our students were born in **96** countries and speak **81** home languages. Each day, our school cafeterias serve an average of **8,000** meals and our buses travel over **14,000** miles. Last year, **37.2%** of our high school students enrolled in an Advanced Placement (AP) course; **22.9%** took an AP exam; and **21.8%** took a Dual Enrollment class.



FRAMING OUR BUDGET State Standards of Quality Strategic Plan Equity Report

State of the Division

Superintendent's 100 Day Report

School Board Retreat: Biennial Priorities

School & Department Improvement Plans

Leadership Team Funding Proposal Submissions

Feedback Opportunities: Key Advisory Committees, Surveys, Community Check-ins, Public Comment, 2018 Listening Tour



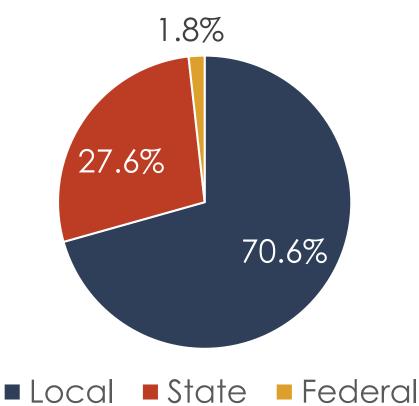
PROPOSED REVENUES, FY 21

Revenue Increase Over FY 20: \$13.8M

FY 20 Adopted Revenues \$195.5M

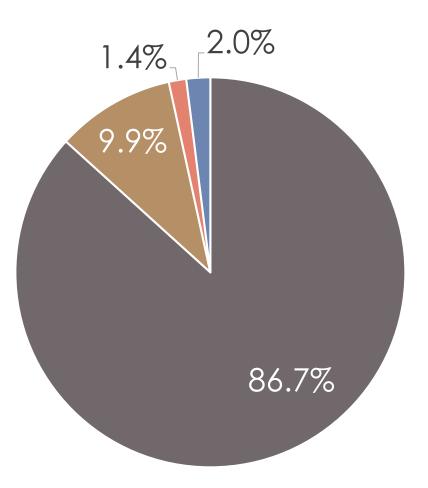
TOTAL FY 21 Revenues		\$209.3M
FY 21 New Revenues	Federal	\$0.7M
	State	\$7.2M
	Local	\$5.9M

Total FY 21 Revenues: \$209.3M





TOTAL PROPOSED EXPENSES: \$209.3M



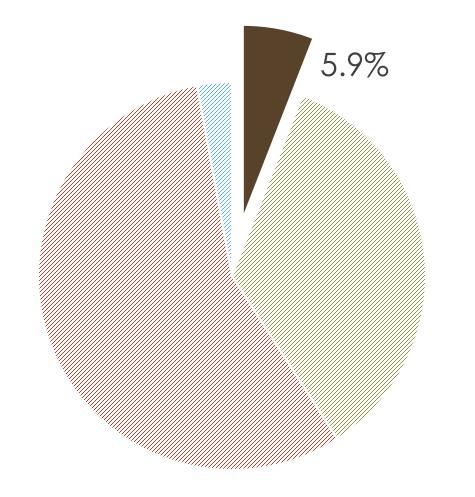
Staffing

Operating

Capital Outlay

Transfers

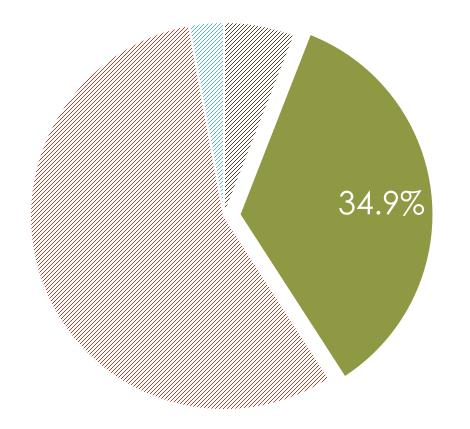
NON-DISCRETIONARY/DIRECTED: \$0.8M



- ► SPED Restructure
- ► VRS Rate Increase
- ► Workers' Compensation
- Overtime Increase
- Building Services Operations
- ► Transportation Operations
- School Safety & Security

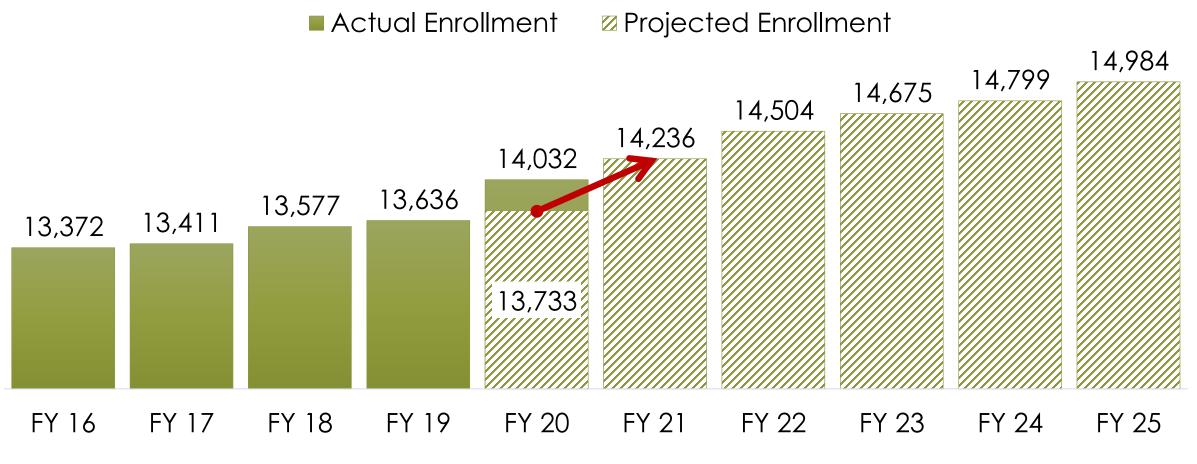


GROWTH & DEMOGRAPHICS: \$4.8M



- Classroom Teachers
- Special Education Teachers
- ESOL Teachers
- Bus Drivers
- Custodians

STUDENT ENROLLMENT GROWTH, K-12

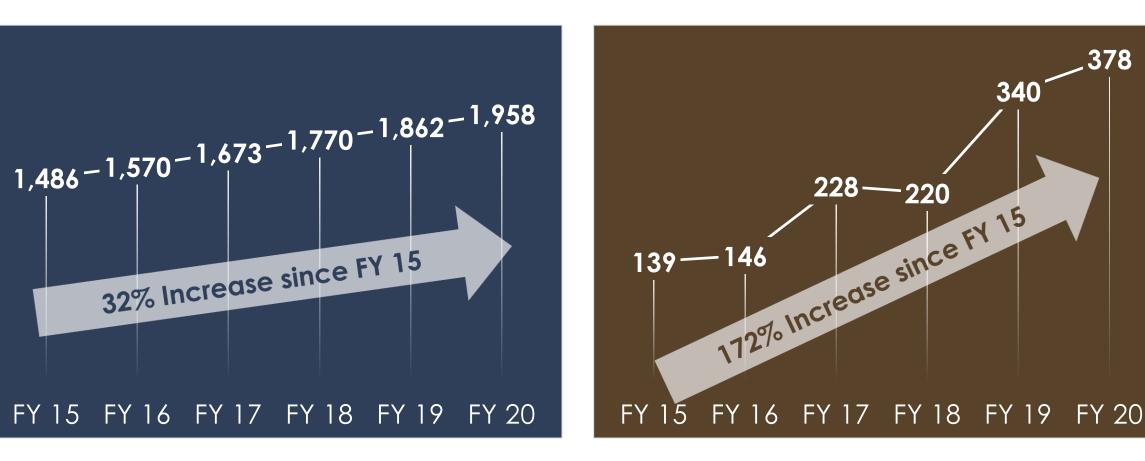


FY20 to FY21 Actual to Projected Growth = 204 students; Projected to Projected Growth = 503 students

CHANGING DEMOGRAPHICS

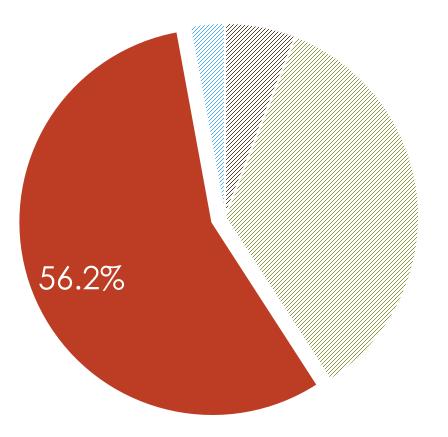
Special Education Students Served

English Learners: Newcomer Registrations



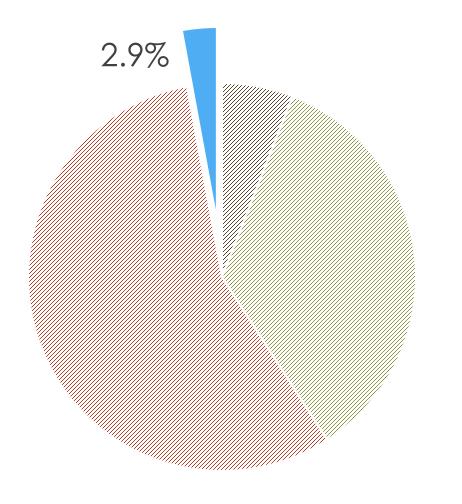


COMPENSATION: \$7.8M



- Teacher Salary Increase (2.5% - 3.0%)
- Classified Salary Increase (1.5% - 2.0%)
- Raise Minimum Pay Rate (\$13.50 - \$15.00)

PROPOSALS: \$0.4M



4 Funded Proposals: \$400K

Engage Every Student:

FLES Staffing (Expansion)

Improve Opportunity & Achievement:

- STEP Program (Phase 2) and STEP Wrap Around (Expansion)
- Counseling/Mental Health Coordinator (Expansion)

Create & Expand Partnerships:

EDEP Accessibility

BALANCED FUNDING REQUEST

